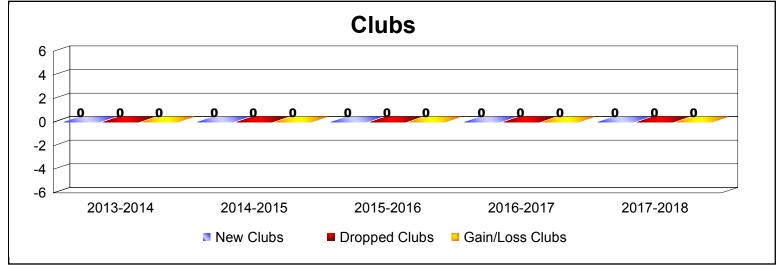
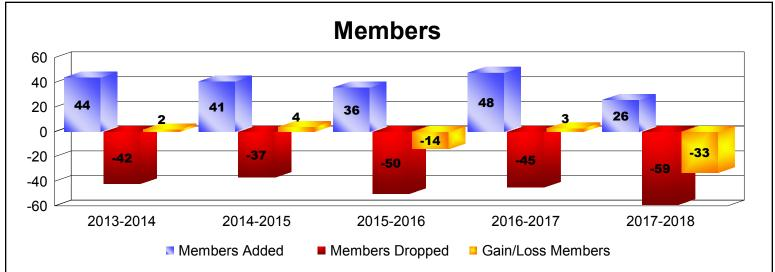
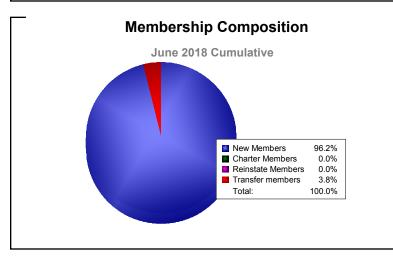
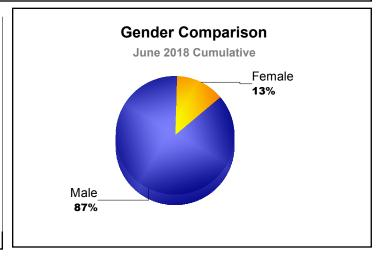
District 113 As of June 2018 Cumulative

Year	New Clubs	Dropped Clubs	Gain/ Loss Clubs	New Members	Charter Members	Reinstate Members	Transfer Members	Total Member Added	Total Members Dropped	Gain/ Loss Members
2013-2014	0	0	0	42	0	0	2	44	-42	2
2014-2015	0	0	0	36	1	1	3	41	-37	4
2015-2016	0	0	0	35	1	0	0	36	-50	-14
2016-2017	0	0	0	46	0	1	1	48	-45	3
2017-2018	0	0	0	25	0	0	1	26	-59	-33
Average	0	0	0	37	0	0	1	39	-47	-8









MBR0065 Page 1 of 1 8/27/2018 9:26:23AM